

DAYTON BARNS

& ALL-STEEL BUILDINGS



QUALITY

Building to a higher standard, using enduring materials in traditional ways.

CUSTOMER TESTIMONIAL

"We shopped really, really hard for a building," says Cabrini Gordon.
"and when we saw David's buildings we could tell they were of so much higher quality than anything else we could find. We could not be happier with our building!"





SOME OF THE STANDARD FEATURES

DOORS...

~ 72"x72" double doors High-quality, heavy duty hardware

FLOORING...


- ~ Pressure-treated 4"x6" skids notched runners
- Pre-treated 2"x4" floor joists on 16" centers (On 12" centers on garage models.)
 2"x6" floor joist on 14' or wider

L.P. FLOORING...

- ~ A tongue and groove floor panel with a 50-year water resistant warranty.
- ~ Heavy-duty aluminum diamond plate threshold

WALL FRAMING...

- ~ Wood barn studs on 16" center
- ~ Metal barn studs on 24" center
- ~ Double top plate for added strength
- ~ Trusses on wood barn 24" on center
- ~ All buildings are measured at eave





10,000 LB TRACTOR ON OUR STANDARD FLOOR



COTTAGES



SHOWN: Deluxe Cottage with LP Smart Siding Light Gray.



SHOWN: Standard Cottage in LP Smart Siding, factory-primed.

SIZE	PRICE	48 MONTH RENT TO OWN		SIZE	PRICE	48 MONTH RENT TO OWN
8x10	\$2,850.00	\$118.75		8x12	\$2,902.00	\$120.92
8x12	\$3,200.00	\$133.33		8x16	\$3,400.00	\$141.67
10x12	\$3,650.00	\$152.08		10x12	\$3,150.00	\$131.25
10x16	\$3,950.00	\$164.58		10x16	\$3,800.00	\$158.33
10x20	\$4,700.00	\$195.83		10x20	\$4,400.00	\$183.33
12x16	\$5,125.00	\$213.54	Choice	10x24	\$5,000.00	\$208.33
12x20	\$5,600.00	\$233.33		12x16	\$4,400.00	\$183.33
12x24	\$6,500.00	\$270.83	of Siding	12x20	\$5,100.00	\$212.50
12x28	\$7,330.00	\$305.42	with both	12x24	\$5,800.00	\$241.67
12x32	\$8,000.00	\$333.33		12x28	\$6,600.00	\$275.00
12x36	\$8,800.00	\$366.67	Models:	12x32	\$7,300.00	\$304.17
12x40	\$9,450.00	\$393.75		12x36	\$8,000.00	\$333.33
14x20	\$6,900.00	\$287.50	LP Siding	12x40	\$8,700.00	\$362.50
14x24	\$7,700.00	\$320.83	with Factory	14x16	\$5,500.00	\$229.17
14x28	\$8,500.00	\$354.17	with ractory	14x20	\$5,800.00	\$241.67
14x32	\$9,350.00	\$389.58	Prime	14x24	\$6,800.00	\$283.33
14x36	\$10,285.00	\$428.54		14x28	\$7,805.00	\$325.21
14x40	\$11,500.00	\$479.17	or	14x32	\$8,500.00	\$354.17
14x44	\$12,500.00	\$520.83	All-Metal	14x36	\$9,200.00	\$383.33
14x48	\$13,000.00	\$541.67	All-Wictai	14x40	\$10,200.00	\$425.00
14x52	\$13,750.00	\$572.92	Siding	14x44	\$11,900.00	\$495.83
16x20	\$8,200.00	\$341.67		14x48	\$12,800.00	\$533.33
16x24	\$8,900.00	\$370.83	with Color	16x20	\$6,900.00	\$287.50
16x28	\$9,950.00	\$414.58	Choices.	16x24	\$7,900.00	\$329.17
16x32	\$11,500.00	\$479.17	Choices.	16x28	\$8,900.00	\$370.83
16x36	\$12,500.00	\$520.83		16x32	\$9,800.00	\$408.33
16x40	\$13,500.00	\$562.50		16x40	\$11,500.00	\$479.17
16x44	\$14,500.00	\$604.17		16x44	\$12,800.00	\$533.33
16x48	\$14,900.00	\$620.83		16x48	\$13,500.00	\$562.50
16x52	\$16,950.00	\$706.25				


Both Cottages Feature:

Metal Gable Roof; 77" Sidewalls;

72"x72" Double Doors; LP Flooring; Pressure-Treated 4"x6" Skids; Pressure-Treated Floor Joist; and Floor Joist and Wall Studs 16" on Center The Deluxe Cottage Features a 6" Overhang on the Roof.

LOFTED HIGH BARNS

SIZE	PRICE	48 MONTH RENT TO OW
8x12	\$3,100.00	\$129.17
8x16	\$3,750.00	\$156.25
10x12	\$3,650.00	\$152.08
10x16	\$4,400.00	\$183.33
10x10	\$5,200.00	\$216.67
10x24	\$5,900.00	\$245.83
12x16	\$4,900.00	\$204.17
12x20	\$6,050.00	\$252.08
12x24	\$6,985.00	\$291.04
12x24 12x28	\$7,975.00	\$332.29
12x32	\$8,000.00	\$333.33
12x36	\$9,680.00	\$403.33
12x40		
	\$9,950.00	\$414.58
14x20	\$6,200.00	\$258.33
14x24	\$7,810.00	\$325.42
14x28	\$8,921.00	\$371.71
14x32	\$9,790.00	\$407.92
14x36	\$10,750.00	\$447.92
14x40	\$11,770.00	\$490.42
14x44	\$12,500.00	\$520.83
14x48	\$13,400.00	\$558.33
14x52	\$14,700.00	\$612.50
16x24	\$8,910.00	\$371.25
16x28	\$10,450.00	\$435.42
16x32	\$11,500.00	\$479.17
16x36	\$12,650.00	\$527.08
16x40	\$13,750.00	\$572.92
16x44	\$15,180.00	\$632.50
16x48	\$16,390.00	\$682.92



SHOWN: Standard Lofted High Barn.



SHOWN: Lofted High Barn with optional doors and windows.

SHOWN: Lofted High Barn, Taupe with white trim, a standard feature, with two optional windows.

Standard Features:

- ~ 72" Sidewalls
- ~ 72" Double doors
- ~ 4' Loft each end
- ~ Metal roof (21 colors)

Choice of:

- ~ Metal Siding
- ~ LP Siding primed

GREENHOUSE



Greenhouse sample photo shows the standard layout with Burnished Slate Metal siding.

SIZE	PRICE	48 MONTH RENT TO OWN
10x12	\$3,465.00	\$133.55
10x16	\$4,180.00	\$161.10
10x20	\$4,840.00	\$186.54
10x24	\$5,500.00	\$211.98
12x16	\$4,840.00	\$186.54
12x20	\$5,610.00	\$216.22
12x24	\$6,380.00	\$245.90
12x28	\$7,260.00	\$279.81
12x32	\$8,030.00	\$309.49
12x36	\$8,800.00	\$339.17
12x40	\$9,570.00	\$368.84
14x16	\$6,050.00	\$233.18
14x20	\$6,380.00	\$245.90
14x24	\$7,480.00	\$288.29
14x28	\$8,585.00	\$330.88

MORE SIZES AVAILABLE UPON REQUEST

The Standard Features of Our Greenhouse:

- ~ Clear paneling roof and sides.
- ~ About 8' clearance down the middle
- ~ Built in shelving
- ~ Roof Vent
- ~ Entry Door

Optional Feature Available:

~ Ramp available at additional cost

THE MINI BARN



SIZE	PRICE	48 MONTH RENT TO OWN
8x8	\$2,350.00	\$97.92
8x10	\$2,500.00	\$104.17
8x12	\$2,750.00	\$114.58
8x16	\$3,150.00	\$129.17
10x12	\$3,150.00	\$131.25
10x16	\$3,450.00	\$143.75
10x20	\$3,950.00	\$164.58
10x24	\$4,500.00	\$187.50
12x16	\$3,870.00	\$161.25
12x20	\$4,530.00	\$188.75
12x24	\$4,975.00	\$207.29
12x28	\$5,525.00	\$230.21
12x32	\$6,500.00	\$270.83

Mini Barn sample photo shows the structure in T1-11 with our standard red paint and grey trim with a grey metal roof.

The Standard Features of Our Most Value-Priced Building:

- ~ 48" sidewalls
- ~ About 8' clearance down the middle
- ~ Metal roof (with 21 color choices)
- ~ Single bubble insulation
- ~ 60"x72" double doors
- ~ Aluminum threshold
- ~ Built-in shelf in back
- ~ LP siding, factory primed
- ~ Maintenance-free metal

Optional Features Available:

- ~ Ramp available at additional cost
- ~ Windows
- ~ We can paint your factory-primed LP siding...and other options

BIG SKY



Big sky single slope includes moisture barrier in the ceiling and a large open interior space.

Big Sky Standard Features:

- ~ Choice of door.
- ~ Two 24"x36" windows.
- ~ Two 24" transom window.
- ~ One 48" transom window.
- ~ Metal roof (21 color choices).
- ~ Siding choices.

		48 MONTH
SIZE	PRICE	RENT TO OWN
10x20	\$6,490.00	\$250.14
10x24	\$6,930.00	\$267.09
12x18	\$7,590.00	\$292.53
12x20	\$8,250.00	\$317.97
12x24	\$8,800.00	\$339.17
12x28	\$9,350.00	\$360.36
12x32	\$10,395.00	\$400.64
12x36	\$10,890.00	\$419.72
12x40	\$11,660.00	\$449.40
14x20	\$9,625.00	\$370.96
14x24	\$11,550.00	\$445.16
14x28	\$13,145.00	\$506.63
14x32	\$13,750.00	\$529.95
14x36	\$14,245.00	\$549.03
14x40	\$15,290.00	\$589.30
14x44	\$16,830.00	\$648.66
14x48	\$17,600.00	\$678.33
16x20	\$10,780.00	\$415.48
16x24	\$12,760.00	\$491.79
16x28	\$13,530.00	\$521.47
16x32	\$14,850.00	\$572.34
16x36	\$15,290.00	\$589.30
16x40	\$16,225.00	\$625.34
16x44	\$17,820.00	\$686.61
16x48	\$19,250.00	\$741.93



Big Sky model with White LP siding and Black metal roof.
Standard layout shown

CABINS



Lofted high barn style cabin in LP siding painted with white trim. *Add \$250.00 for painted porch posts and railings.

Lofted High Barn Style Cabin Standard Features:

- ~ 6' porch with loft, and 4' loft in back.
- ~ Choice of door.
- ~ Two 18"x27" windows.
- ~ Metal roof (21 color choices).
- ~ Siding choices.


We also offer this structure in a Deluxe Cottage Style, with A-frame roof, and 6" overhang. Ask your sales rep for details.

			48 MONTH
	SIZE	PRICE	RENT TO OWN
1	l0x20	\$5,900.00	
1	l0x24	\$6,300.00	\$262.50
	12x18	\$6,900.00	\$287.50
1	12x20	\$7,500.00	\$312.50
1	12x24	\$8,000.00	\$333.33
1	12x28	\$8,500.00	\$354.17
1	12x32	\$9,450.00	\$393.75
1	12x36	\$9,900.00	\$412.50
1	12x40	\$10,600.00	\$441.67
1	14x20	\$8,750.00	\$364.58
1	14x24	\$10,500.00	\$437.50
1	14x28	\$11,950.00	\$497.92
1	14x32	\$12,500.00	\$520.83
1	14x36	\$12,950.00	\$539.58
1	14x40	\$13,900.00	\$579.17
1	14x44	\$15,300.00	\$637.50
1	14x48	\$16,000.00	\$666.67
1	16x20	\$9,800.00	\$408.33
1	16x24	\$11,600.00	\$483.33
1	16x28	\$12,300.00	\$512.50
1	16x32	\$13,500.00	\$562.50
1	16x36	\$13,900.00	\$579.17
1	16x40	\$14,750.00	\$614.58
1	16x44	\$16,200.00	\$675.00
1	16x48	\$17,500.00	\$729.17



Lakeside cabin with LP Smart siding Metal roof with optional windows.

HIGH BARN STYLE GARAGE



Our High Barn Style Garage shown in Metal Siding.

The Standard Features of Our High Barn Style Garage:

- ~ 9'x7' garage door
- ~ Heavy duty floor...3/4" Advantech flooring and floor joist on 12" center
- ~ 36" side door
- ~ Loft in back
- ~ Choice of siding: metal; factory-primed LP



Lakeside Cottage Garage LP Smart Siding Light Gray with Black Metal Roof.

This structure is also available in two additional styles:

Cottage Style and Deluxe Cottage Style.

Ask your sales rep for details.

SIZE	PRICE	48 MONTH RENT TO OWN
12x20	\$7,150.00	\$297.92
12x24	\$7,480.00	\$311.67
12x28	\$8,395.00	\$349.78
12x32	\$9,718.00	\$404.92
12x36	\$10,120.00	\$421.67
12x40	\$10,835.00	\$451.46
14x20	\$8,222.00	\$342.58
14x24	\$8,855.00	\$368.96
14x28	\$9,674.00	\$403.08
14x32	\$10,394.00	\$433.08
14x36	\$11,471.00	\$477.96
14x40	\$12,678.00	\$528.25
14x44	\$13,886.00	\$578.58
14x48	\$14,691.00	\$612.13
14x52	\$15,180.00	\$632.50
16x24	\$9,950.00	\$414.58
16x28	\$10,870.00	\$452.92
16x32	\$12,420.00	\$517.50
16x36	\$12,535.00	\$522.29
16x40	\$13,886.00	\$578.58
16x44	\$14,375.00	\$598.96
16x48	\$1518.00	\$632.50

RUSTIC COUNTRY CABIN COTTAGE LAKESIDE OUR NEWEST DESIGN



SIZE	PRICE	48 MONTH RENT TO OWN
12x16	\$5,885.00	\$245.21
12x20	\$6,649.00	\$277.04
12x24	\$7,793.00	\$324.71
12x28	\$8,305.00	\$346.04
12x32	\$9,075.00	\$378.13
12x36	\$9,735.00	\$405.63
12x40	\$10,560.00	\$440.00
14x20	\$9,391.00	\$391.29
14x24	\$9,577.00	\$399.04
14x28	\$10,650.00	\$443.75
14x32	\$10,950.00	\$456.25
14x36	\$11,475.00	\$478.13
14x40	\$12,475.00	\$519.79
14x44	\$13,355.00	\$556.46
14x48	\$15,652.00	\$652.17
14x52	\$16,365.00	\$681.88
16x20	\$10,495.00	\$437.29
16x24	\$10,766.00	\$448.58
16x28	\$11,275.00	\$469.79
16x32	\$11,975.00	\$498.96
16x36	\$13,145.00	\$547.71
16x40	\$13,750.00	\$572.92
16x44	\$14,157.00	\$589.88
16x48	\$15,950.00	\$664.58
16x52	\$16,950.00	\$706.25



Cottage Lakeside shown in Driftwood stain.

SIZE	PRICE	48 MONTH RENT TO OWN
12x16	\$4,850.00	\$202.08
12x20	\$5,700.00	\$229.16
12x24	\$6,500.00	\$258.33
12x28	\$7,300.00	\$304.17
12x32	\$8,900.00	\$370.83
12x36	\$9,200.00	\$383.33
12x40	\$9,950.00	\$414.58
14x20	\$7,100.00	\$295.83
14x24	\$8,050.00	\$335.42
14x28	\$8,900.00	\$370.83
14x32	\$9,500.00	\$395.83
14x36	\$10,200.00	\$425.00
14x40	\$11,400.00	\$475.00
14x44	\$12,100.00	\$504.17
14x48	\$12,900.00	\$537.50
16x20	\$7,950.00	\$331.25
16x24	\$8,900.00	\$370.83
16x28	\$9,950.00	\$414.58
16x32	\$10,950.00	\$456.25
16x36	\$11,750.00	\$489.58
16x40	\$12,700.00	\$635.00
16x44	\$13,800.00	\$575.00
16x48	\$14,900.00	\$620.83

Rustic Country Cabin Standard Features...

- ~ House Door

~ Double door on end

- ~ 2 24"x36" Windows
- ~ 4' Porch on side
- ~ 6" Overhang

METAL ECONOMY BUILDING A FRAME ECONO




Metal Economy Building Standard Features:

- ~ Roll up add \$500
- ~ 72"x72" Double doors
- ~ Pitch is 4/12; Advantech flooring is standard
- ~ Color choices for roof and metal siding
- ~ 10' Barns have 6'x6' roll up
- ~ 12' and 14' have 8'x7' roll up
- ~ Standard 6' Double doors add \$500 for roll up
- ~ Metal barn not available over 40'
- ~ 6'x6' Roll up is available on 10' and 12' \$500
- ~ 8'x7' on 12' and 14' \$550
- ~ 9'x7' Garage doors \$550
- ~ 16' Add \$1200 to 14' building
- ~ 12' and 14' Wide roll up doors 8'x7' add \$550

Stock colors on metal barns: red, charcoal grey, stone, burnish slate, green, black. All other colors add \$150

72" SIDE WAI	LL 72" DOUBLE D	OORS STANDARD
SIZE 72" ROL	L UP ADD \$275	48 MONTH
SIZE	PRICE	RENT TO OWN
8x10	\$2,585.00	\$107.71
8x12	\$2,750.00	\$114.58
10x12	\$3,200.00	\$133.33
10x16	\$3,750.00	\$156.25
10x20	\$4,200.00	\$175.00
10x24	\$5,100.00	\$212.50
WALL HEIGH	HT ON 12' AND L	ARGER 84"
12x16	\$4,600.00	\$191.67
12x20	\$4,800.00	\$200.00
12x24	\$5,300.00	\$220.83
12x28	\$5,900.00	\$245.83
12x32	\$6,500.00	\$270.83
12x36	\$7,300.00	\$304.17
12x40	\$8,200.00	\$341.67
14x16	\$6,100.00	\$254.17
14x20	\$6,500.00	\$270.83
14x24	\$7,250.00	\$302.08
14x28	\$8,350.00	\$347.92
14x32	\$8,950.00	\$372.92
14x36	\$9,500.00	\$395.83
14x40	\$10,200.00	\$425.00
14x44	\$10,600.00	\$441.67

CHICKEN COOP



SIZE	PRICE	48 MONTH RENT TO OWN
8x10	\$2,400.00	\$100.25
8x12	\$2,600.00	\$108.33
8x16	\$2,450.00	\$102.08
10x12	\$2,900.00	\$120.83
10x16	\$3,500.00	\$137.50

Extra nesting boxes \$45. per box

Standard Features:

- ~ 1 Man door
- ~ 3 Nesting boxes
- ~ 1 18"x27" window
- ~ 2 41 roosts
- ~ 1 Small chicken door

Additonal Options

9@97HF=7D57?5; 9G

!; 5F89B C< 98!

&ci h`Yhgž%``][\h'/ 'gk]hWž* 'gdUW`VfYU_Yf'
Vcl 'k]h\'&VfYU_Yfg'/ '%' "WbXi]hih\fci [\'
h\YZccf'Zcf'YUgniUWYgg'DYfZYMiZcf'ga U``
Vi]`X]b[g''`* &) "\$\$

!KCF?G<CD!

, 'ci h`Yhgž' '`][\hg' i d'hc'&gk]hWYgž*'
gdUWYVfYU_YfVcl k]h\' 'VfYU_Yfg' '%'
WbXi]hh\fci [\h\YZccf'Zcf'YUgniUWYgg''
; fYUhZcf'Vi]`X]b[g'k]h\' a cfY'gdUW''
-+) "\$\$

! 7СНБ; 9!

I d'hc %) 'ci h'Yhgž* '`][\hgž'('gk]hWYgžfUb[Y ci h'Yhž'XfnYf 'ci h'Yhž'%\$\$ 'Ua d'&\$ 'gdUW' \\fYU_Yf 'Vcl 'k]h\ '+ 'VfYU_Yfg'/ '%' " 'WbXi]h' h\ fci [\h\YZccf Zcf 'YUgmY'YMf]\W'\cc_i d"' \\H\]g'dU\WU Y'Wb 'VY'Wghca]nYXhc 'Zhinci f' bYYXg'' " %- &) "\$\$

9@97HF=7'588!CBG

200 AMP-30 SPACE BREAKER BOX\$200.00
- this includes an upgrade to 2" conduit
100 AMP-20 SPACE BREAKER BOX\$100.00
- this is the standard cottage breaker box
4 FT LED SHOP LIGHT WITH PULL-SWITCH WIRED
TO AN OUTLET\$65.00
INSIDE OUTLETS\$35.00
OUTSIDE OUTLETS\$45.00
LIGHT SWITCH\$25.00
6" ROUND LIGHTS OR BULB SOCKET\$35.00
FAN BOX W/ SWITCH\$60.00
PORCH LIGHT W/ SWITCH\$60.00

MISC. ELECTRIC SPECIFICATIONS

- LIGHTS ARE 6" DIAMETER 14 WATT 850 LUMEN LED
 - LIGHT CIRCUITS HAVE A 15 AMP BREAKER
 OUTLETS HAVE A 20 AMP BREAKER
- RANGE BREAKER IS 240 VOLT 50 AMP PLUG IS 3 PRONG
- DRYER BREAKER IS 240 VOLT 30 AMP PLUG IS 3 PRONG - SWITCH HEIGHT IS 48"
 - OUTLET HEIGHT IS 18" UNLESS SPECIFIED
- WORKBENCH OR COUNTER-TOP HEIGHT OUTLET IS 48"
 ALL MEASUREMENTS ARE FROM THE FLOOR TO THE TOP
 ALL ELECTRICAL PACKAGES INCLUDE A 12 GAUGE CORD W/ A
 PLUG SO ALL THAT IS NEEDED FOR BASIC POWER USAGE IS
 AN EXTENSION CORD RUN FROM AN OUTLET WHERE YOU
 ALREADY HAVE POWER

Option Choices

(Not All Options Available On All Buildings)

Doors	Windows
84" Double doors	14"x21"\$50
72" Double doors	18"x27"\$70
60" Double doors	24"x36"
48" Double doors	24"x36" slider
36" 9 Light house doc\$275	24"x36" insulated \$175
36" Solid	36"x36"
36" House door with window\$225	32"x48"
36" House door without window \$200	Transom
36" Shop door	Window shutters
36" Loft door	Flower box

Overhead Doors

9'x7' non insulated - \$650 9'x7' with windows - \$950 9'x7' insulated - \$950

Insulation

(add to base price)
floor, ceiling, walls - 10% each
with 7/16th OSB - 45%
with LP and metal ceiling

Miscellaneous

Oversize Tag Charge 14' - \$300 Oversize Tag Charge 16' - \$500 Heavy duty floor...add 10% to base price Skylight - \$5 per foot • 4"x6" skids - \$2 per foot

Ramps:

Build on-site is available ask your sales rep for details Rafters: 8' - \$7 • 10' - \$8 • 12' - \$10 • 14' - \$12

5'x6' - \$250 • 5'x9' - \$350 Workbench 24" wide - \$6 per foot

Shelving 12" wide - \$4 per foot Vents: Half moon - \$80 • Octagonal - \$70



DELIVERY AND SET UP ...

We offer free delivery within a 50 mile radius from any of our sales locations. All buildings over 12 feet wide require a special hauling permit. The charges for these permits will be added to the price of the building at the time of sale.

The location where the building will sit should be fairly level and free of any stumps, rocks or debris. We recommend putting down a bed of gravel about 3- to 5-inches thick. This will help prevent the building from settling and getting out

of plumb, and can also extend the life of the foundation. If you would like for us to do the gravel, ask your sales rep at the time of purchase.

Make sure we have access and enough clearance to transport the building to its final destination. Please discuss with your sales rep the number of blocks needed to level, if any.

We will level the building upon delivery, and thereafter the customer shall be responsible for keeping it level.

YOUR DEALER IS:

Dayton Barns & All Steel Buildings 937.424.3232